


## Guidlines for dripper assemblies.



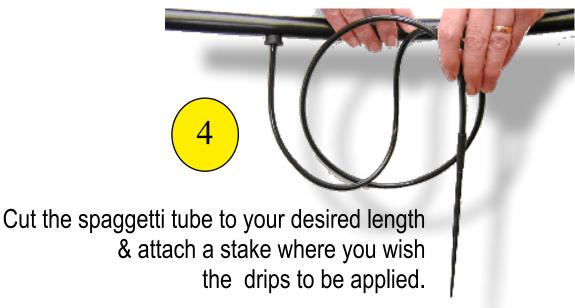


Puncture 20mm polytube with a sharp tool Don't drill a hole.

Snap in a dripper. The pipe will shrink onto the neck of the dripper and form a seal.



Push some Spaggetti tube onto the Output barb of the dripper



NB, A typical garden Water supply is usually Capable of running Up to 100 drippers, so Be careful how much You turn the tap on!